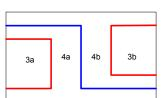


1) Glue pattern to side of block. Make first cut and set Big Table (1) aside.

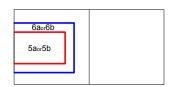
Make second cut and set Coffee Table top (2) aside.

The remaining block will be used for next step



2) Glue pattern on the remaining block. Make two cuts for the Ottomans (3a 3b) and set then aside.

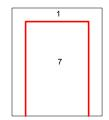
Make next cut and separate each Chair (4a 4b)



3) Place each Chair on its back and glue on pattern.

For each Chair make the first cut and put Coffee Table legs (5a 5b) aside.

Make second cut and set end tables (6a 6b) aside.



4) (Optional) Take Big Table (1) and apply pattern to its end.

Make cut and set Side Table (7) aside.

